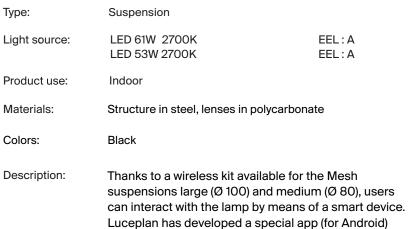
MESH wireless

Design Francisco Gomez Paz, 2018



can interact with the lamp by means of a smart device. Luceplan has developed a special app (for Android) that makes it possible to control single or multiple units, individually or as a group.

Insulation class:



Reference code:

Structure D86N 1D860N000001 black D86NPI 1D860N800001 black

Push/dim ceiling rose for wireless versionD86/W11D860/W10002suspension kit 1 mD86/W51D860/W50002suspension kit 5 m

Wireless kit at 2.4 GHz D86/1 1D860/100000

Light scenarios





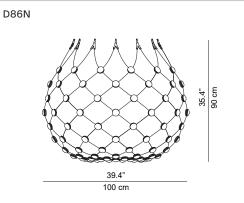


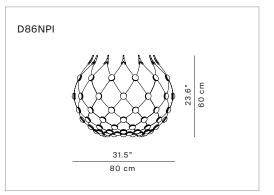


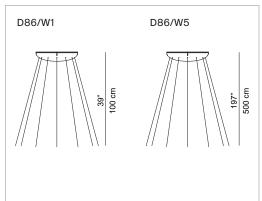




LUCE PLAN







NOTE: The final shape of the luminaire may vary according to the length of the suspension cables.

